

The autoTRADER.ca Price Index offers a monthly view of the Canadian automotive market by analyzing vehicle pricing data associated with over 400,000 new and used vehicle listings, bringing you the latest

OVERVIEW

in pricing shifts and trends over time.

\$ 18,800

▲10.6% yoy

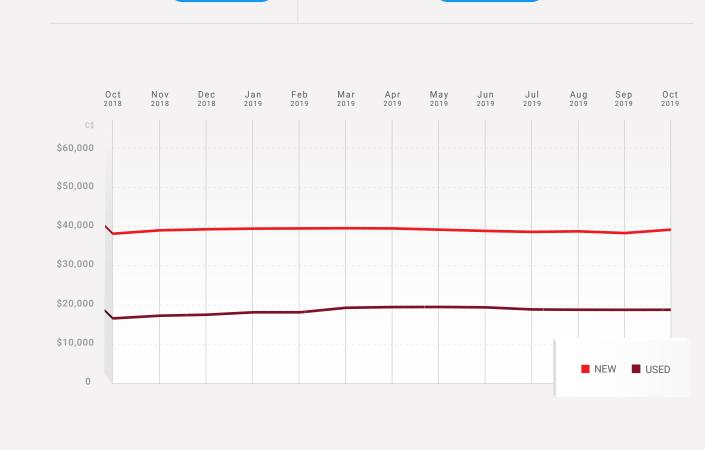
OCTOBER 2019

Marketplace Index (Cars, SUVs, Trucks)

▲ 3.0% yoy

NATIONAL MEDIAN PRICE

\$39,851



Based on median Canadian automotive pricing data (CAD \$) collected from more than 400,000 listings monthly on autoTRADER.ca from late September 2018 to late October 2019. This chart focuses on the median price of a vehicle, which is defined as the middle price; half of the cars sold in Canada are priced below the median and half are priced above. In addition to median pricing, year-over-year (YOY) price changes from September 26, 2018 to October 25, 2019 have been identified in blue. Median price has been charted, rather than average, in order to ensure that high or low price outliers do not skew results. Any changes under 0.1% have been denoted as 0.0%.

OCTOBER 2019

OCTOBER 2019

By Body Type

NATIONAL MEDIAN PRICE

Methodology:



By Region

British Columbia

\$41,323 **1.8%** yoy

rather than average, in order to ensure that high or low price outliers do not skew results. Any changes under 0.1% have been denoted as 0.0%



OCTOBER 2019 NATIONAL MEDIAN PRICE

Manitoba and Saskatchewan

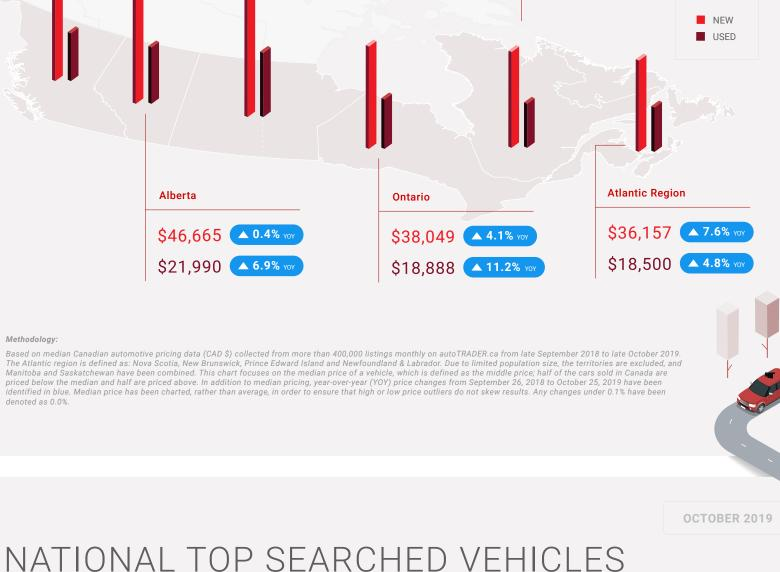
\$44,446 **4.2%** you

Québec

\$33,879 🛕 1.8% чоч

\$16,299 **A 8.7%** yoy





2. BMW 3 Series

3. Ford Mustang

\$19,777

\$59,367

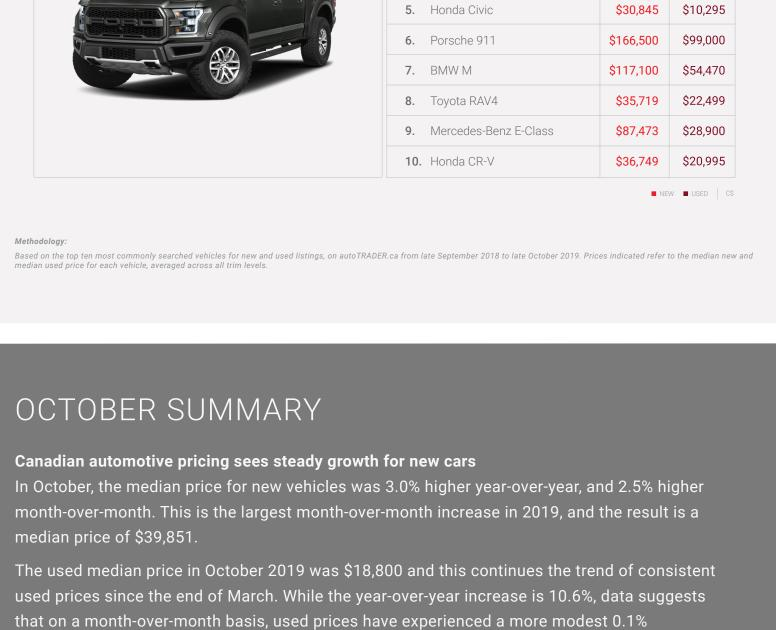
\$28,887

\$25,789 \$40,763 Mercedes-Benz C-Class \$60,868

\$30,950

1. Ford F-150

\$54,202



For the first time over the last two years, the median price of a new truck has exceeded \$54,000. Truck prices have grown relatively stable over 2019 and have set a new high watermark. The median price of sedans and SUVs have started to buck the trend of declines

1.5% month-over-month). We are noticing an upward trend in new vehicle prices which we believe is being driven by the new 2020 models hitting the market. The median price of used sedans and trucks remained stable at \$14,995 and \$29,995 respectively in October. Meanwhile, SUVs have experienced a 1.7% increase month-over-month, to \$22,380. We will continue to monitor the prices of SUVs to identify if this becomes a larger trend.

over the past six months. Sedans currently sit at an average of \$27,363 (an increase of 1.2%) month-over-month), while SUVs were being listed at an average of \$37,093 (an increase of

increase. This time last year, prices were around \$17,000, which was the lowest used median

price observed in the last two years. This implies the year-over-year change is a result of

unusually low prices in 2018 as opposed to an increase in prices last month.

New truck prices on the rise, sedans and SUVs turn a corner

Used automotive prices in Quebec continue to gradually decline

For media inquiries, please contact Kevin Cheng: kevin.cheng@trader.ca | 416.666.0663

Average prices for new vehicles remain stable in the different regions across Canada. This also holds true for average prices in the Atlantic region, which currently sits at \$36,157, after seeing an increase early in the year. The median used price in Quebec is currently \$16,299, which has continued the recent gradual decline, experiencing a month-over-month drop of 0.3%. This contrasts with the rest of Canada where used prices have remained stable.

